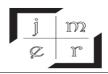


yönetim ve ekonomi arastırmaları dergisi

journal of management and economies research



Cilt/Volume: 20 Sayı/Issue: 4 Aralık/December 2022 ss. /pp. 387-400 Y. Can Gaberli, Ü. Gaberli, M. E. Güler http://dx.doi.org/10.11611/yead.1168124

IMPACT OF POLITICAL STABILITY AND ABSENCE OF VIOLENCE/TERRORISM ON TOURISM: A PANEL CO-INTEGRATION ANALYSIS¹

Res. Asst. Yağmur CAN GABERLİ*



Asst. Prof. (Ph.D.) Ümit GABERLİ**



Prof. (Ph.D.) Mehmet Emre GÜLER***

ABSTRACT

This study aims to reveal the long-term relationship between political stability, and the absence of the violence/terrorism index, and the change in the number of tourists. The findings of panel cointegration analysis carried out with 137 countries between 2005 and 2018 show that index values positively affect number of arrivals in the long term. This result indicates that it is essential to maintain political stability and reduce terrorism/violence in tourism policies. The results of this study have parallels with the literature. Political stability should be the main focus of long-term tourism policies.

Keywords: Tourism, Terrorism, Violence, Political Stability, Panel Co-Integration.

JEL Codes: Z30; Z38; Z39.

SİYASİ İSTİKRAR VE ŞİDDET/TERÖRİZM YOKLUĞUNUN TURİZM ÜZERİNE ETKİSİ: BİR PANEL EŞ BÜTÜNLEŞME ANALİZİ

ÖZET

Bu çalışma, siyasi istikrar ile şiddet/terörün yokluğu endeksi ile turist sayısındaki değişim arasındaki uzun dönemli ilişkiyi ortaya koymayı amaçlamaktadır. 2005-2018 yılları arasında 137 ülke ile yapılan panel eşbütünleşme analizi bulguları, uzun vadede endeks değerlerinin gelen sayılarını olumlu etkilediğini göstermektedir. Bu sonuç turizm politikalarında siyasi istikrarın sağlanması ve terör/şiddetin azaltılmasının gerekliliğine işaret etmektedir. Bu çalışmanın sonuçları literatür ile paralellik göstermektedir. Uzun vadeli turizm politikalarının ana odağı siyasi istikrar olmalıdır.

Makale Geçmişi/Article History

Başvuru Tarihi / Date of Application : 29 Haziran/ June 2022

Düzeltme Tarihi / Revision Date : 15 Ekim / October 2022 Kabul Tarihi / Acceptance Date : 7 Aralık / December 2022

¹ This study is derived from the master thesis titled "The Impacts of Governance on Tourism: A Macro Perspective", Izmir Kâtip Çelebi University, Institute of Social Sciences, 2022.

^{*} Siirt University, School of Tourism and Hotel Management, Department of Recreation Management, E-mail: yagmur.can@siirt.edu.tr.

^{**} Siirt University, School of Tourism and Hotel Management, Department of Recreation Management, E-mail: umit.gaberli@siirt.edu.tr.

^{***} Izmir Kâtip Çelebi University, Faculty of Tourism, Department of Tourism Management, E-mail: memre.guler@ikcu.edu.tr.

Anahtar Kelimeler: Turizm, Terörizm, Şiddet, Siyasi İstikrar, Panel Eş-Bütünleşme.

JEL Kodları: Z30; Z38; Z39.

1. INTRODUCTION

Tourism is a multidimensional sector because of affected by many different factors and other industries directly or indirectly, so the tourism sector has a complex and multidirectional structure. This structure is one of the most important features that distinguish tourism from other sectors. Consumers' preferences change continuously (Karakoç, 2020: 35-36). Because of this, the demand for tourism is very sensible and affected by many factors. These factors can be classified as economic, psychological, social, and others (Aydın et al., 2015: 155). Income level, price level, and distance constitute economic factors. Psychological factors also affect the demand for tourism like fashion, habits, pleasure, and cultural distance, and social factors include education level, family structure, welfare level, and job. Other factors are advertisements, promotion, and tourism awareness. Table 1 summarizes all these factors.

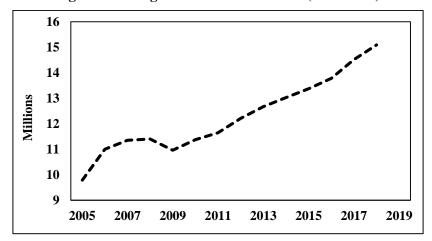
Table 1. The Factors that Affect the Demand for Tourism

Economic	Psychological	Social	Others
Income	Fashion	Education Level	Advertisement
Price Level	Habits	Family Structure	Promotion
Distance	Pleasure	Welfare Level	Tourism Awareness
	Cultural Distance	Job	

Source: Kozak et al. 2021: 92-108.

The tourism industry has a huge effect on the balance of payment because of getting foreign exchange. Therefore, the country's economy is positively affected, increasing welfare. This situation makes tourism beneficial. In addition, there is a robust relationship between the tourism demand and the country's situation. For example, violence, terrorism, or other activities and actions in the country affect the decision-making process of tourists (Aydın et al., 2015: 155). Figure 1 and 2 show the arrivals and the political stability and absence of violence/terrorism index series have an upward trend between 2005 and 2018 on average. Especially after the 2008-2009 global crisis, a strong positive relationship is observed between the two series. Accordingly, this study aims to empirically reveal whether the effect of political stability and the absence of violence/terrorism on tourism is short-term or long-term.

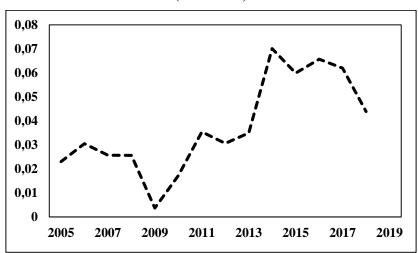
Figure 1. Average Arrivals in the World (2005-2018)



Data Source: Worldwide Governance Indicators (2021).

Note: The author created the graphics. Data includes 137 countries. See the appendix.

Figure 2. Average the Political Stability Absence of Violence/Terrorism Index in the World (2005-2018)



Data Source: Worldwide Governance Indicators (2021).

Note: The author created the graphics. Data includes 137 countries. See the appendix.

Additionally, the existence of endogeneity between political stability and the absence of violence/terrorism index and tourism is investigated in this study. Because, as seen in figure 1 and 2, the two series move together. Therefore, the absence of the violence/terrorism index can be determinative of tourism and vice versa.

The main objective is to reveal the nexus between political stability and the absence of violence/terrorism and tourism in the long run from a country level in this study. The study consists of three sections. A literature review of the effects of terrorism, violence, and political stability on tourism takes place in the first section. The second section analyzes the impacts of political stability and the absence of violence/terrorism on tourism with a panel co-integration approach. The last section summarizes the results and offers suggestions for policy implications and future studies.

2. LITERATURE REVIEW

Political stability can be defined as the absence or a low level of death because of political violence, military coup, the violence of groups in the society, or revolt in the country. In addition to this, political stability can be described as no or minor change in the political institutions, but retaining the same conditions/situations do not always mean stability (Caniklioğlu, 1999: 19). The World Bank defines political stability more clearly as:

"Political stability and the absence of violence measure perceptions of the likelihood that the government will be destabilized or overthrown by unconstitutional or violent means, including politically-motivated violence and terrorism" (Worldwide Governance Indicators, 2022).

From this definition, it can be said that terrorism is one of the most important factors that threaten political stability. Terrorism is movements, actions, and behaviors to impose something on people or frighten them (Zenginkuzucu, 2021: 3). Mainly, terrorism affects people's daily routine or plans negatively (Şen, 2015: 18). Therefore, it can be asserted that terrorist attacks also affect tourism activity negatively which is an international movement of people (Karakoç, 2020: 13).

Terrorism or violence is an exogenous factor that affects the tourist destination choice. First of all, international tourists especially prefer safe areas for traveling. Therefore, security or safety is important to the destination choosing process. Terrorism blocks tourism activities in both domestic and international regions (Özcan and Özmen, 2016: 71). The tourist removes the locations where the attacks happened from their visiting list (Çelik and Karaçuka, 2017: 313). The sensitivity level of the tourism demand to terrorist attacks changes on some variables like:

- ✓ The frequency of the terrorist attack,
- ✓ The dimension of the terrorist attack on tourist destinations and tourists,
- ✓ The hardness of the terrorist attack (Share of deaths and injuries as a result of terrorist attacks in total) (Celik and Karaçuka, 2017: 315).

In the literature, many current studies discuss the impacts of terrorism on tourism. For instance, Santana-Gallego and Fourie (2022), who made a worldwide analysis of 187 countries, 38 of which were in Africa, during the 1995-2017 period, did not find any statistically significant evidence linking terrorism to tourism globally. However, they found that terrorism hurts tourists traveling to Africa. Similarly, Fauzel and Seetanah (2022), analyzing the period 1995-2017 in a sample of African countries, reveal that terrorism negatively affects tourism demand in Africa. In addition, the findings confirm that the increase in tourism may cause an increase in terrorist attacks, and thus there is bi-directional causality between tourism and terrorism. Polyzos et al. (2022), on the other hand, the increasing terrorist activity causes destination substitution in the short term. However, it shows that it will have negative effects in the long run. In addition, authorities should be prepared for increased terrorist incidents during increased

tourist flows. On the other side, Salameh and Hourani (2022) concluded that the negative impact of terrorism on tourism could be reduced through government intervention, such as diplomatic appeal and promotional programs in a case study covering the countries of France, Spain, Egypt, and Jordan and the period 2007-2017. Sun and Luo (2022) also showed that terrorism has a more consistent negative impact on international tourism income than the number of international inbound tourists in the analysis carried out with 46 Asian countries during the 1995-2016 period. On the other hand, studies in the literature handle the subject from aspects such as uncertainty, security problems, and political stability. For example, Manrique-de-Lara-Peñate et al. (2022) show that if uncertainty and insecurity decrease to a minimum level across the World, the added value created by tourism will increase by 14.3%, and if it reaches a maximum level, it will decrease by 17.5% for the 1995-2016 period. Additionally, Chisadza et al. (2022) reveal that economic uncertainties, especially in the West and North African regions, set off negative results on tourism in the 1996-2017 period. In addition, Groizard et al. (2022) observed that the number of tourists coming to the countries that experienced the Arab Spring decreased sharply in 2011, and this decrease continued for two more years. Also, Khan et al. (2022) concluded that political stability is a determinant of tourism activities in Pakistan for the period 1990-2016. Lastly, Dettotto et al. (2021) determined a positive relationship between all governance sub-indexes, including political stability – the absence of violence index, and tourism across the World.

3. DATA AND METHODOLOGY

In this section, the impacts of the Political Stability and Absence of Violence/Terrorism index on Percentage Change in Arrivals will be empirically analyzed across the World for the period from 2005 to 2018.

The data used in the analysis were retrieved from the Worldwide Governance Indicators (2021) statistics. Political Stability – Absence of Violence/Terrorism Index takes ranges approximately between -2.5 (weak) and +2.5 (strong). The summary statistics are presented in Table 2. There are 1918 observations between 2005 and 2018 for 137 countries. We were able to include 137 countries for which the data is available.

Table 2. Summary Statistics

Variables	Description	Obs.	Mean	Min.	Max.
TOUR	Percentage Change in Arrivals	1918	7.58	-50.06	303.27
PS	Political Stability and The Absence of Violence/Terrorism Index	1918	0.03	-2.69	1.61

The study aims to analyze the effects of political stability and the absence of violence/terrorism on tourism from a country-level macro perspective, using the political stability and lack of

violence/terrorism index. In this context, the positive or negative effects of the Political Stability and the Absence of Violence/Terrorism on tourism will be revealed, a general judgment will be reached, and macro recommendations will be presented for tourism policies. It was also investigated whether there is endogeneity between them, as the effect of tourism on the absence of violence/terrorism index can also affect tourism policies. The scope of the research is limited to a macro perspective for making general inferences at the country level. The empirical analysis covers 137 countries in the period 2005-2018 from World Bank statistics. The data set covers the most extended period and all countries where data is available because of worldwide analysis (see appendix). The long-run relationship between political stability and the absence of violence/terrorism and tourism will be analyzed using the panel cointegration method. Mainly, the two hypotheses below will be tested in this study.

 H_1 : There is a long-run relationship between the absence of the violence/terrorism index and tourism.

 H_2 : There is no endogeneity between the absence of the violence/terrorism index and tourism in the long run.

The series must be stationary in the same order for co-integration analysis, so panel unit root tests are first employed. Also, the cross-section dependency and the homogeneity of the slope coefficients affect the selection of the unit root tests. Therefore, cross-section dependency and homogeneity tests are carried out first (Yerdelen Tatoğlu, 2017: 3-5). The slope coefficients are tested by the Swamy (1970) Test. These test results must be considered for the cross-section dependency test. Cross-section dependency means that a shock impacts any cross-section units at the same level. Dependency can be investigated by Pesaran, Ullah, and Yamagata's (2008) deviation corrected LM (Bias-Adjusted Cross Sectionally Dependence LM) test, Pesaran (2004) cross-section dependence (CD), Pesaran (2004) CD_{LM} test, and Breusch and Pagan (1980) Lagrange Multiplier (LM) test. Time (T) and cross-section (N) dimensions should be considered to determine the appropriate test. If N < T we can choose Pesaran, Ullah and Yamagata (2008) or the Breusch and Pagan (1980) LM test. If N > T we should prefer the Pesaran (2004) CD test.

In this study, we decide to appropriate stationary test with considering the homogeneity and dependency (Yerdelen Tatoğlu 2017). The CADF Test (Breitung and Pesaran 2005; Im, et al., 2003; Pesaran 2003) can be used if there is heterogeneity and cross-section dependency in the panel data sets. The MW Test (Maddala and Wu 1999) can be applied if it is not. Then, suppose the series is stationary in the same order. In that case, we can examine the existence of the long-run relationship with appropriate co-integration tests considering cross-sectional dependency and heterogeneity. The Westerlund co-integration test (Westerlund, 2007; Persyn and Westerlund, 2008; Chudik and Pesaran (2015); Gengenbach, Urbain, and Westerlund, 2015; Eberhardt and Presbitero, 2015) is a test that takes into account heterogeneity and cross-section dependency and also models structural breaks in the data.

4. FINDINGS

TOUR

We have some diagnostic tests before co-integration analysis. Therefore, we must apply suitable stationary tests because we can investigate co-integration if the series is stationary to the same degree. If there is no co-integration, then the differenced variables can be used for causality analysis. Firstly, we should use the Swamy (1970) Test to examine the heterogeneity of the slope coefficient of the Political Stability and The Absence of Violence/Terrorism Index and Percentage Change in Arrivals series to choose appropriate dependency and stationary tests.

Table 3. Swamy Homogeneity Test

H_{null}= coefficient of intercept is homogeneous; Halternative= coefficient of intercept is heterogeneous **Dependent Variable TOUR Independent Variables** χ^2 P-value of χ² Decisions PS 740.71 0.0000 Reject H_{null}; Accept H_{alternative} PS **Dependent Variable Independent Variables** P-value of χ² Decisions χ^2

Table 3 shows the slope coefficient for all series is heterogeneous. Therefore, the cross-section dependency examines with Pesaran's (2004) CD test. The results of this test are in the table below.

0.0000

Reject H_{null}; Accept H_{alternative}

Table 4. Pesaran CD Test

H_{null}= Cross-section independence;

Halternative= Cross-section dependence

Variables	CD _{Statistics}	Prob.	Cross-Section	Obs.	Decisions
TOUR	26.12	0.000	137	1918	Reject H _{null}
PS	2.49	0.013	137	1918	Reject H _{null}

Table 4 shows the series are cross-sectional dependent. Therefore, we should choose the tests that account for the cross-section dependency. We performed the Pesaran CADF (non-stationary) test. This stationary test is also convenient for heterogeneous panels, and suitable for large N and T, both N>T and N < T cases. The table below indicates the results of this test statistics.

61164.45

Table 5. Pesaran CADF Test

 \mathbf{H}_{null} = The Series is not stationary.

H_{alternative}= The Series is stationary.

Variables	Z (t bar)	Prob.	Lags	Obs.	Decisions
TOUR	41.65	1.000	3	1370	Accept H _{null}
PS	46.38	1.000	3	1370	Accept H _{null}
∆3TOUR	-34.79	0.000	0	1370	Reject H _{null}
$\Delta 3PS$	-35.89	0.000	0	1370	Reject H _{null}

Table 5 shows TOUR and PS variables are stationary at the same 3^{rd} degree. They are defined as I(3) variables so that the series can be co-integrated. Also, we must consider any structural break points in the series for reliable co-integration test results. Therefore, we used the Panel Chow test, and Table 6 shows structural break years for TOUR and PS.

Table 6. Structural Change Test

 \mathbf{H}_{null} = There is no structural change

 $\mathbf{H}_{\text{alternative}} = \text{There is a structural change.}$

Variables	Structural Change	Chow	F _{statistics}	Prob.	Decisions
	2007	F (2, 10)	6.28	0.01	Reject H _{null}
TOUR	2008	F (2, 10)	4.19	0.04	Reject H _{null}
	2009	F (2, 10)	7.59	0.009	Reject H _{null}
PS	2013	F (2, 10)	8.41	0.007	Reject H _{null}

2007, 2008, and 2009 were breaking points in the TOUR series. In these years Global Economic Crisis started, and the effects of the crisis continued. 2013 was also a breakpoint in the PS series that threatened political stability. In many countries such as Egypt, France, Pakistan, and Turkey, protests, and bomb attacks occurred this year.

In this study, we performed the Westerlund co-integration test, which considers structural breaks and the cross-section dependency (Chudik and Pesaran, 2015; Eberhardt and Presbitero, 2015; Gengenbach, Urbain and Westerlund, 2016; Persyn and Westerlund, 2008; Westerlund, 2007). The

Westerlund co-integration test is based on the error correction model. If the panel error correction term is significant, there is a co-integrating relation.

Table 7. The Westerlund Co-Integration Test
Panel-EC Test

 \mathbf{H}_{null} = There is no co-integration.

Halternative= There is a co-integration.

d∆TOUR	Coefficient	T Statistics	Prob.	Decision
ΔTOUR _t-1*	-1.323	-3.923	≤ 0.01	Reject H _{null}
dΔPS	Coefficient	\overline{T} Statistics	Prob.	Decision
ΔPS _t-1*	-0.836	-2.355	>0.1	Accept H _{null}

Note: *ΔTOUR t-1 and *ΔPS t-1 are the error correction term.

The error correction terms were estimated as -1.323 and -0.836, in which the Percentage Change in Arrivals (TOUR) and the Political Stability - The Absence of Violence/Terrorism Index (PS) are the dependent variables, respectively. The negative sign of the vector error correction term in the models show that the test results are reliable because cointegration refers to the convergence of the series in the long run. Therefore, the error term in the models must have a negative sign so that the series does not diverge. The results indicate that the Percentage Change in Arrivals (TOUR) and the Political Stability - The Absence of Violence/Terrorism Index (PS) are positively co-integrated in 2005-2018 at a 1 % significance level. This clearly shows that especially being away from violence/terrorism in a country declines the anxiety of the tourists to encounter any negativity, thus increasing the number of visitors. While the Political Stability – The Absence of Violence/Terrorism Index is increasing, the number of tourists is also rising in the long run. Therefore, countries should minimize risks such as internal turmoil, violence, and war in the long run to develop the tourism sector. However, no long-term relationship could be detected in the model where the Political Stability – The Absence of Violence/Terrorism Index was the dependent variable. In brief, increases or decreases in the Percentage Change in Arrivals (TOUR) do not affect the Political Stability - No Violence/Terrorism Index in the long run. According to these findings, we accept both hypotheses H₁ and H₂.

5. CONCLUSION

In this study, the relationship between tourism and political stability, including the absence of violence/terrorism, was analyzed at the country level using the panel co-integration method on a world scale in the 2005-2018 period. First of all, the literature review shows that terrorism negatively affects tourism activities. Also, factors such as insecurity and uncertainty have a negative impact on tourism. Especially in the analysis related to African countries, it was concluded that terrorism negatively affects

tourism (Fauzel and Seetanah, 2022; Santana-Gallego and Fourie, 2022). However, contrary to the general expectation, a current study Santana-Gallego and Fourie (2022) could not reach statistically significant evidence between tourism and terrorism on a global scale.

The findings of this study are essential for long-term tourism policies. First, political stability and reducing violence and terrorism are necessary for developing the world tourism sector. On the other hand, no long-term empirical evidence has been produced for the assertion in the literature that busy tourist destinations create an environment where acts of terrorism/violence can cause a sensation. There is no long-term reciprocal determination (endogeneity) between these two variables. However, the possible tendency to rise in violence or terrorist acts in regions where tourists are concentrated may cause decreases in the Political Stability – The Absence of Violence/Terrorism Index in the short term. Also, their short-run relationship may result in increased substitution between destinations. Still, in our study, an increase in arrivals worldwide could not be affected the Political Stability – The Absence of Violence/Terrorism Index in the long run. Consequently, it is necessary to focus on the gains arising from the development of the tourism sector without worrying that the rise in the number of visitors will increase factors such as stability, violence, and terrorism.

Finally, the fact that this study was conducted worldwide to reach generalization leads to ignoring the differences between countries. This is an important limitation of the study, so future studies may achieve different results by grouping countries, e.g., income or development levels. Yet, the results of this study are parallel to the literature. Political stability must be the main focus of tourism policy in the long run. As a result, in our research, the theoretical phenomenon of long-term tourism policies has been empirically proven for the 2005-2018 period on a world scale. It can be argued that political stability and no violence are at the center of long-term tourism policies.

REFERENCES

- Aydın, A., Darici, B., ve Taşçı, H. (2015) "Uluslararası Turizm Talebini Etkileyen Ekonomik Faktörler: Türkiye Üzerine Bir Uygulama", Erciyes Üniversitesi İktisadi ve İdari Bilimler Fakültesi Dergisi, (45): 143-177.
- Breitung, J. and Pesaran, H. (2005) "Unit Roots and Cointegration in Panels", CESifo Working Paper, No. 1565: 1-50. Munich, Germany.
- Breusch, T. S. and Pagan, A. R. (1980) "The Lagrange Multiplier Test and its Applications to Model Specification in Econometrics", the Review of Economic Studies, 47 (1): 239-253.
- Caniklioğlu, D. M. (1999) "Seçim Sistemlerinin Siyasi İstikrarın Sağlanmasındaki Rolü", Anayasa Yargısı Dergisi, 16: 17-44.
- Çelik, N. ve Karaçuka, M. (2017) "Terör Saldırılarının Turizm Sektörü Üzerindeki Etkileri: Türkiye Öznelinde Ampirik Bir Analiz", Ege Academic Review, 17(3): 313-322.

- Chisadza, C., Clance, M., Gupta, R., and Wanke, P. (2022) "Uncertainty and Tourism in Africa", Tourism Economics, 28(4): 964-978.
- Chudik and Pesaran (2015) "Common Correlated Effects Estimation of Heterogeneous Dynamic Panel Data Models with Weakly Exogenous Regressors", Journal of Econometrics, 188 (2): 393-420.
- Detotto, C., Giannoni, S., and Goavec, C. (2021) "Does Good Governance Attract Tourists?", Tourism Management, 82(5): 104155.
- Eberhardt, M. and Presbitero, A. F. (2015) "Public Debt and Growth: Heterogeneity and Non-Linearity", Journal of International Economics, 97 (1): 45-58.
- Fauzel, S. and Seetanah, B. (2022) "Assessing the Impact of Terrorism on African Tourism Demand", Tourism Analysis.
- Gengenbach, C., Urbain, J. P., and Westerlund, J. (2016) "Error Correction Testing in Panels with Common Stochastic Trends", Journal of Applied Econometrics, 31(6): 982-1004.
- Groizard, J. L., Ismael, M., and Santana-Gallego, M. (2022) "Political Upheavals, Tourism Flight, and Spillovers: The Case of the Arab Spring", Journal of Travel Research, 61(4): 921-939.
- Im, K., Pesaran, H. and Shin, Y. (2003) "Testing for Unit Roots in Heterogenous Panels", Journal of Econometrics, 115 (1): 53-74.
- Karakoç, E. (2020) "Terör ve Toplumsal Olayların Turizm Talebi Üzerine Etkileri: Türkiye Örneği", Yüksek Lisans Tezi, Atılım Üniversitesi Sosyal Bilimler Enstitüsü, Ankara.
- Khan, A., Bibi, S., Lyu, J., Babar, Z. U., Alam, M., and Hayat, H. (2022) "Tourism Development and Well-Being: The Role of Population and Political Stability", Fudan Journal of the Humanities and Social Sciences, 15(1): 89-115.
- Kozak, N., Kozak, M.A ve Kozak M. (2021) "Genel Turizm: İlkeler ve Kavramlar", Ankara: Detay Yayıncılık.
- Maddala, G. S. and Wu, S. (1999) "A Comparative Study of Unit Root Tests with Panel Data and a New Simple Test", Oxford Bulletin of Economics and Statistics, 61 (1): 631-652.
- Manrique-de-Lara-Peñate, C., Gallego, M. S., and Valle, E. V. (2022) "The Economic Impact of Global Uncertainty and Security Threats on International Tourism", Economic Modelling, 105892.
- Özcan, C. C., ve Özmen, İ. (2016) "Terör ve Turizm İlişkisinin Karşılaştırmalı Bir Analizi: AB ve Mena Örneği", Ömer Halisdemir Üniversitesi İktisadi ve İdari Bilimler Fakültesi Dergisi, 9(4): 69-83.
- Persyn, D. and Westerlund, J. (2008) "Error Correction Based Cointegration Tests for Panel Data", Stata Journal, 8 (2): 232-241.

- Pesaran, M. H. (2003) "A Simple Panel Unit Root Test in the Presence of Cross Section Dependence", Cambridge Working Papers in Economics, England: Cambridge University.
- Pesaran, M. H. (2004) "General Diagnostic Tests for Cross Section Dependence in Panels", IZA Discussion Paper, 1240: 1-39, Deutschland.
- Pesaran, M. H., Ullah, A. and Yamagata, T. (2008) "A Bias-Adjusted LM Test of Error Cross-Section Independence", Econometrics Journal, 11 (1): 105–127.
- Polyzos, E., Papadopoulou, G., and Fotiadis, A. (2022) "Determining Terrorism Proxies for the Relationship with Tourism Demand: A Global View", Tourism Analysis, 27(2): 237-247.
- Salameh, M. T. B., and Hourani, I. (2022) "The Impact of Terrorism on Tourism: Pilot Study 2007–2017: Case Study of Jordan, Egypt, Spain, and France", Dirasat, Human and Social Sciences, 49(1).
- Santana-Gallego, M. and Fourie, J. (2022) "Tourism Falls Apart: How Insecurity Affects African Tourism", Tourism Economics, 28(4): 995-1008.
- Şen, Y. (2015) "Terörün Toplumlar Üzerindeki Sosyo-Ekonomik Etkilerine Bakış: Pkk Terörü ve Ağrı Gerçeği", Ağrı İbrahim Çeçen Üniversitesi Sosyal Bilimler Enstitüsü Dergisi, 1(2): 17-70.
- Sun, Y. and Luo, M. (2022) "Impacts of Terrorist Events on Tourism Development: Evidence from Asia", Journal of Hospitality & Tourism Research, 46(4): 696-723.
- Swamy, P. A. V. B. (1970) "Efficient Inference in a Random Coefficient Regression Model", Econometrica, 38 (2): 311-323.
- Westerlund, J. (2007) "Testing for Error Correction in Panel Data", Oxford Bulletin of Economics and Statistics, 69 (6): 709-748.
- Worldwide Governance Indicators (2021), www.govindicators.org (Access Date: 02.07.2022).
- Yerdelen Tatoğlu, F. (2017) "Panel Zaman Serileri Analizi: Stata Uygulamalı", İstanbul: Beta Yayınları.
- Zenginkuzucu, D. M. (2021) "Uluslararası Hukuk, Terörizm ve Mağdur: Yeni Bir Terörizm Tanımı Denemesi", İstanbul Esenyurt Üniversitesi İşletme ve Yönetim Bilimleri Fakültesi Sosyal Bilimler Araştırmaları Dergisi, 1(2): 1-17.

APPENDIX

	SAMPLE					
	48 G	Seorgia	95. Nicaragua			
1. Albania		Sermany	96. Niger			
2. Algeria		Frenada	97. North Macedonia			
3. Andorra		Suatemala	98. Norway			
4. Angola	52 G	buyana	99. Oman			
5. Antigua and Barb	ıda 53. H	•	100.Panama			
6. Argentina		Ionduras	101.Paraguay			
7. Armenia		Iong Kong SAR, China	102.Peru			
8. Australia		lungary	103.Philippines			
9. Austria	57. Id		104.Poland			
10. Azerbaijan	58. Ir		105.Portugal			
11. Bahamas		ndonesia	106.Puerto Rico			
12. Bahrain		an, Islamic Rep.	107.Romania			
13. Bangladesh	61. Ir	-	108.Russian Federation			
14. Barbados	62. Is		109.Saudi Arabia			
15. Belarus	63. It		110.Serbia			
16. Belgium		amaica	111.Seychelles			
17. Belize	65. Ja		112.Singapore			
18. Bhutan	66. Jo	-	113.Slovenia			
19. Bolivia	67 K	Cazakhstan	114.Solomon Islands			
20. Bosnia and Herze	govina 68. K		115.South Africa			
21. Brazil	69 K	Lorea, Rep.	116.Spain			
22. Brunei Darussalar	n 70. K	-	117.Sri Lanka			
23. Bulgaria		Tyrgyz Republic	118.St. Lucia			
24. Burkina Faso		ao PDR	119.St. Vincent and the			
25. Cambodia	73. L		Grenadines			
26. Canada		ebanon	120.Sudan			
27. Cape Verde	75. L	esotho	121.Sweden			
28. Cayman Islands	76. L	iechtenstein	122.Tanzania			
29. The Central Africa	^{an} 77. L	uxembourg	123.Thailand			
Republic		Iacao SAR, China	124.Togo			
30. China		Ialawi	125.Trinidad and Tobago			
31. Colombia	80. N	Ialaysia	126.Tunisia			
32. Comoros		Ialdives	127.Turkey			
33. Costa Rica	82. M	I ali	128.Ukraine			
34. Croatia	83. N		129.United Kingdom			
35. Cuba		Iauritius	130.United States			
36. Cyprus		1 exico	131.Uruguay			
37. Czech Republic		Ioldova	132.Uzbekistan			
38. Denmark		Iongolia	133.Vanuatu			
39. Dominica	88 M	Iorocco	134. Vietnam			
40. Dominican Repub	10	Iozambique	135.West Bank and Gaza			
41. Ecuador		Iyanmar	136.Zambia			
42. Egypt, Arab Rep.		Jamibia 💮	137.Zimbabwe			
43. El Salvador	92. N					
44. Ethiopia		letherlands				
45. Finland		Iew Zealand				
46. France						
47. Gambia						

KATKI ORANI/ CONTRIBUTION RATE AÇIKLAMA	AÇIKLAMA / EXPLANATION	KATKIDA BULUNANLAR / CONTRIBUTORS
Fikir veya Kavram / Idea or Notion	Araştırma hipotezini veya fikrini oluşturmak / Form the research hypothesis or idea	Res. Asst. Yağmur CAN GABERLİ Asst. Prof. (Ph.D.) Ümit GABERLİ Prof. (Ph.D.) Mehmet Emre GÜLER
Tasarım / Design	Yöntemi, ölçeği ve deseni tasarlamak / Designing method, scale and pattern	Res. Asst. Yağmur CAN GABERLİ Asst. Prof. (Ph.D.) Ümit GABERLİ Prof. (Ph.D.) Mehmet Emre GÜLER
Veri Toplama ve İşleme / Data Collecting and Processing	Verileri toplamak, düzenlenmek ve raporlamak / Collecting, organizing and reporting data	Res. Asst. Yağmur CAN GABERLİ Asst. Prof. (Ph.D.) Ümit GABERLİ Prof. (Ph.D.) Mehmet Emre GÜLER
Tartışma ve Yorum / Discussion and Interpretation	Bulguların değerlendirilmesinde ve sonuçlandırılmasında sorumluluk almak / Taking responsibility in evaluating and finalizing the findings	Res. Asst. Yağmur CAN GABERLİ Asst. Prof. (Ph.D.) Ümit GABERLİ Prof. (Ph.D.) Mehmet Emre GÜLER
Literatür Taraması / Literature Review	Çalışma için gerekli literatürü taramak / Review the literature required for the study	Res. Asst. Yağmur CAN GABERLİ Asst. Prof. (Ph.D.) Ümit GABERLİ Prof. (Ph.D.) Mehmet Emre GÜLER

Hakem Değerlendirmesi: Dış bağımsız.

Çıkar Çatışması: Yazar çıkar çatışması bildirmemiştir.

Finansal Destek: Yazar bu çalışma için finansal destek almadığını beyan etmiştir.

Teşekkür: -

Peer-review: Externally peer-reviewed.

Conflict of Interest: The author has no conflict of interest to declare.

Grant Support: The author declared that this study has received no financial support.

Acknowledgement: -